### Job Subsidies: Pro-Sprawl or Smart Linkage Tools?

"Linking Jobs, Housing, and Transportation"

Greg LeRoy

**Executive Director** 

Good Jobs First

New Partners for Smart Growth February 4, 2012 ~ San Diego



# Good Jobs First: Accountable Development & Smart Growth for Working Families

- Website, Tools @ www.goodjobsfirst.org
- Model Research and Publications
- Training and Speaking
- Technical Assistance
- Testimony, Legislative Analysis




### \$70 Billion per Year

- Property Tax Abatements
- TIF: Diversion of Property and Sales Tax
- Corporate Income Tax Credits
- Sales Tax Exemptions
- Enterprise Zones
- Land Write-downs
- Loans and Loan Guarantees




### Missing the Bus

How States Fail to Connect Economic Development with Public Transit



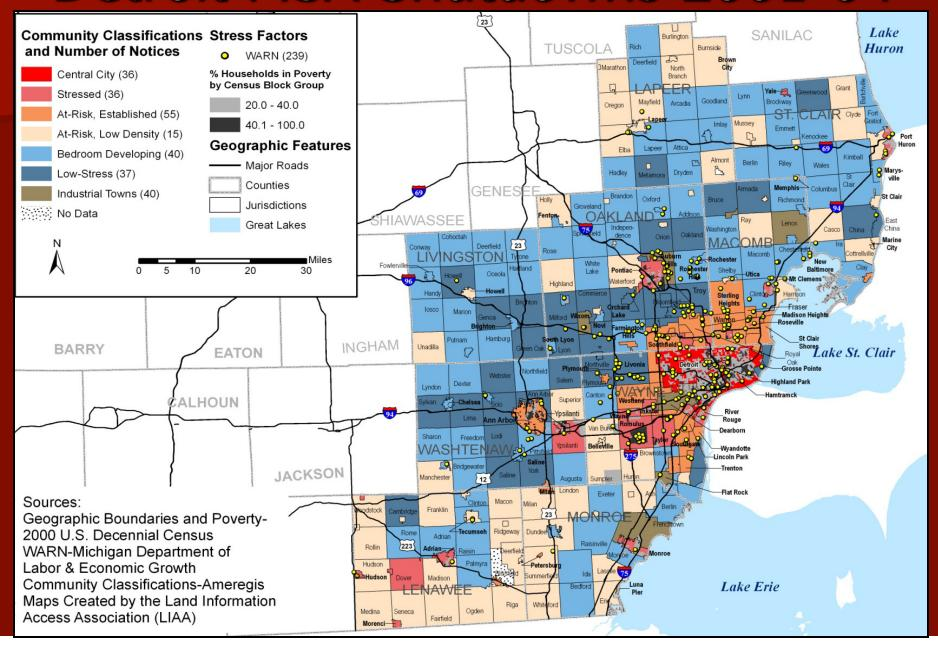
 $\sim 1,500$ State-Enabled **Incentives:** No Statutory Linkages Between Job Creation and Job Access via Transit



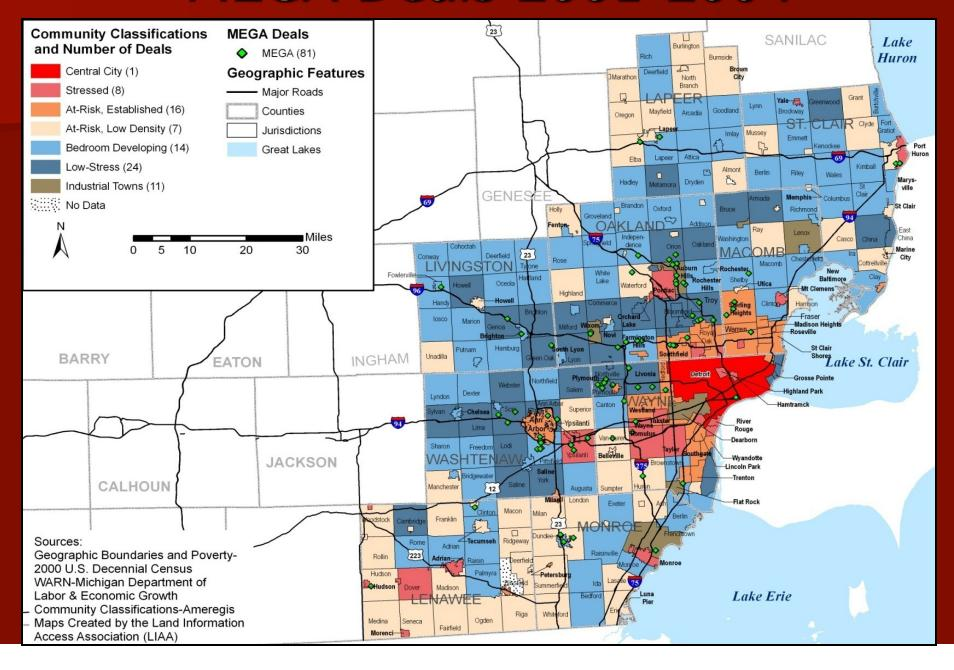
States may be clueless, but some localities get it



### Detroit MSA Shutdowns 2001-04



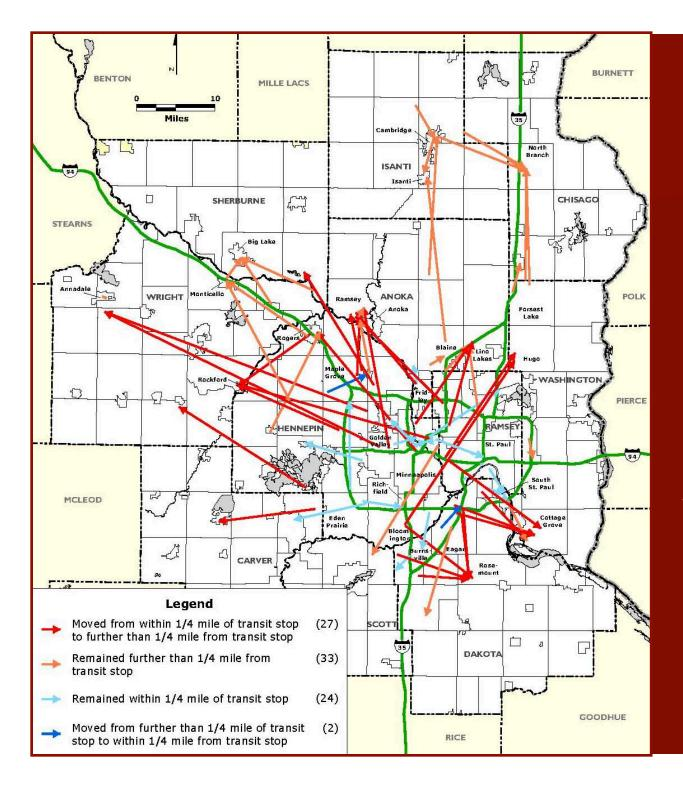
### MEGA Deals 2001-2004



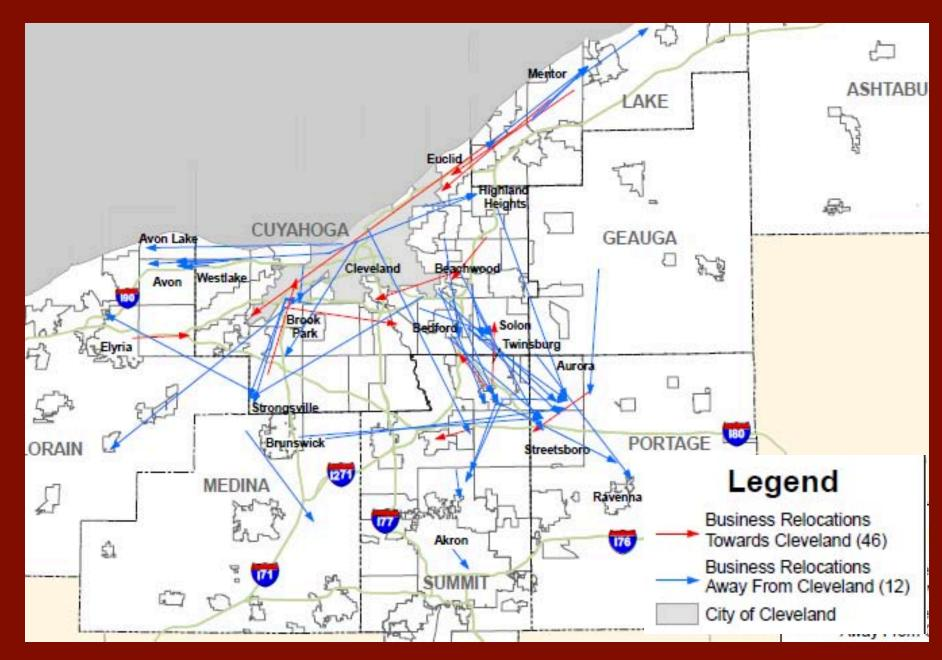


Twin Cities Metro Area: Subsidized Business Relocations (Mostly TIF), 1999-2003

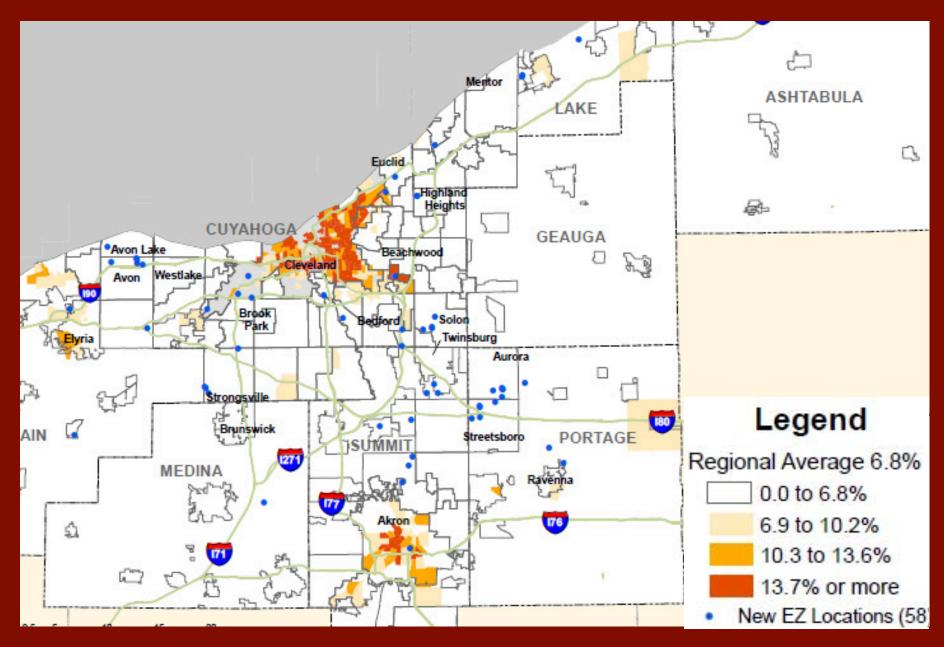




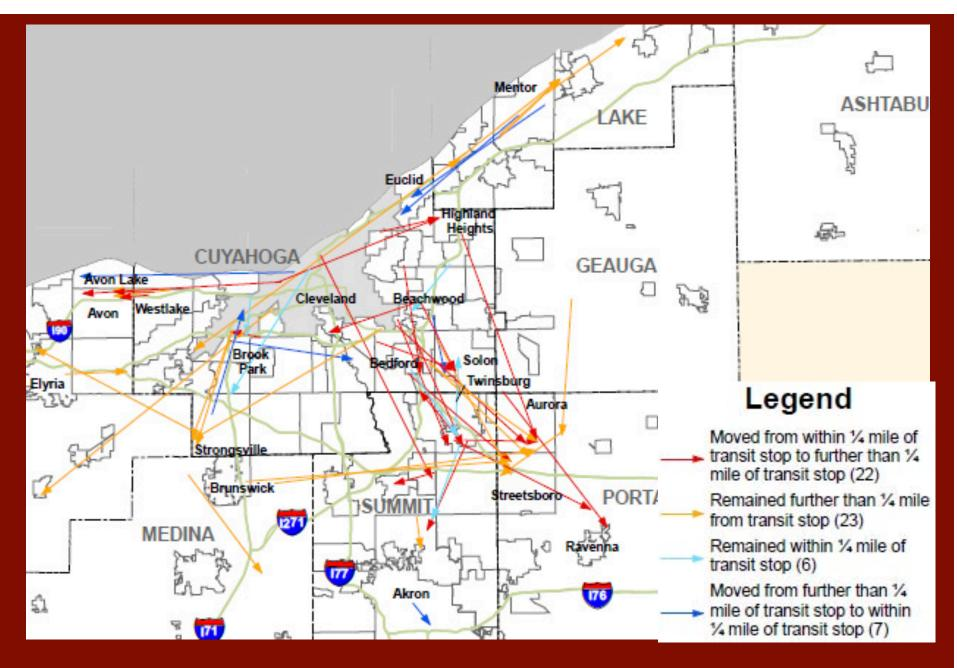
Twin Cities Metro: Subsidized Business Relocations' Impact on Job Access via **Transit** 



Cleveland MSA Relocations, 1996-2005



Relocations vs. Unemployment



### Impact on Transit Access

### Subsidy Tracker

- Company-specific, deal-specific data
- 116,000 deals from 45 states plus DC, searchable and downloadable (Excel)
- 29% w/ street address, 47% w/ locality



# Solution: Align Development Subsidies with Transit Routes

- Make workplace access via transit an eligibility requirement (or at least an application-rating preference) for an incentive
- California, Maryland, Illinois, New Jersey have made small steps

# California Infrastructure and Economic Development Bank

Revolving Fund application favors deals:

- With links to training providers
- In or by areas with high unemployment, low family incomes, slow job growth, and high poverty rates
- Generating more transit use, and in existing urban areas


### Sweet Spot for Jobs

- Transit (and Urban Highway) Construction Jobs
- Ripple-Effect Construction Jobs
- Transit Operating and Maintenance Jobs
- Transit Vehicle Manufacturing Renaissance



#### The Jobs Are Back In Town

**Urban Smart Growth & Construction Employment** 



Maximizing Job Creation via Urban Density and TOD



### The Jobs Are Back in Town

Smart growth design + regional growth management create more construction work hours than does sprawl:

- "Fix It First" Highway construction
- Commercial
- Residential
- Overall in metro areas



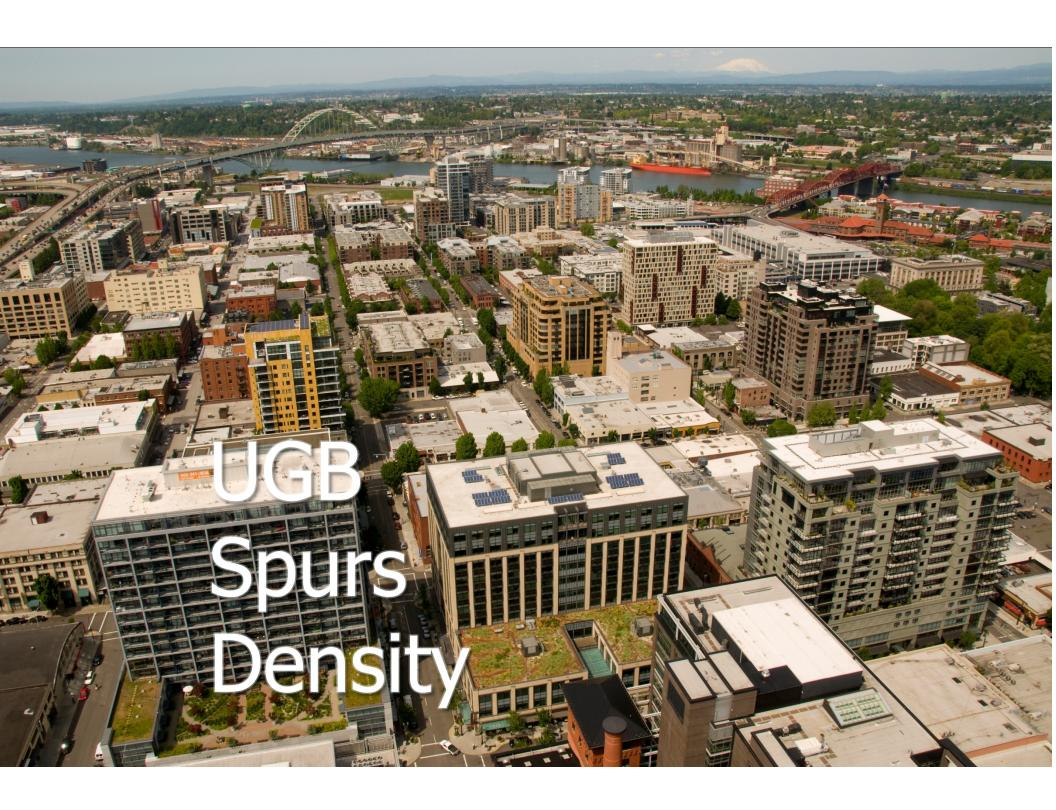
### Highways vs. Transit: ARRA Data = Apples to Apples

- What We Learned from the Stimulus (Smart Growth America + two others)
- Transit projects create 31% to 84% more jobs per \$ billion than highway (recovery.gov)
- Slightly fewer construction jobs, but more manufacturing & operating jobs

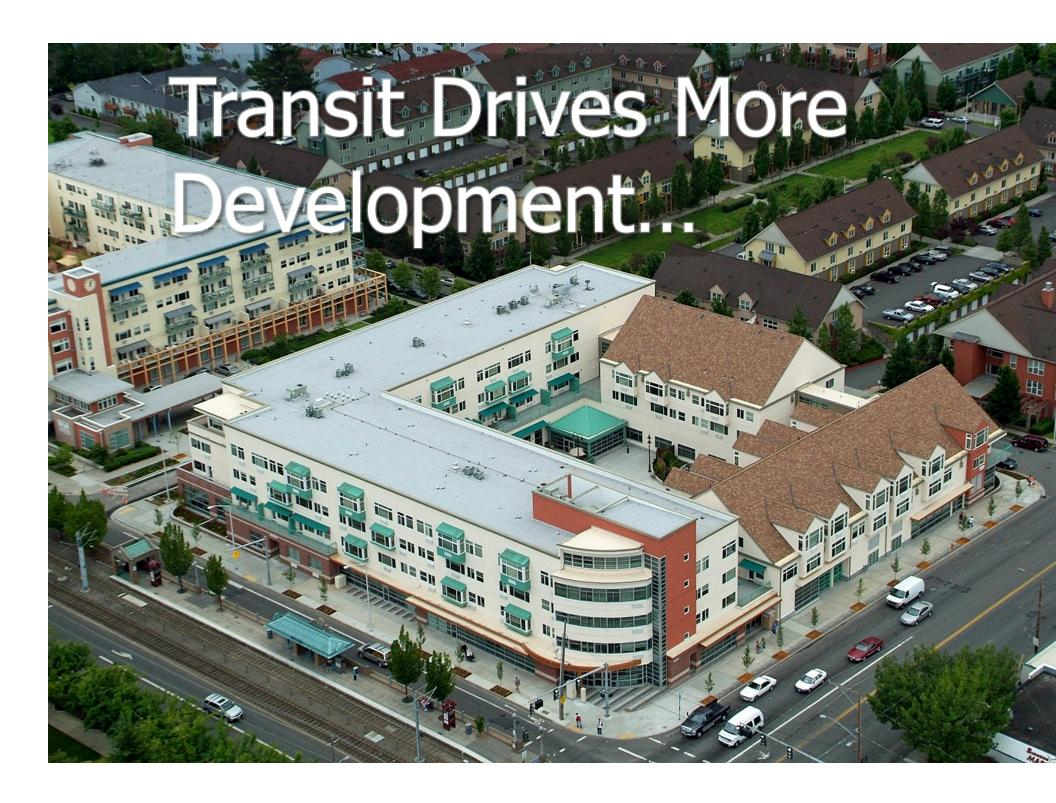
### Transit Operating & Maintenance

- Recession-driven layoffs now BUT America's transit workforce is unusually "grey"
- Resources:
- 1) Transportation Learning Center www.transportcenter.org
- 2) Amalgamated Transit Union
- 3) Transport Workers Union









# ...and Begets Manufacturing (United Streetcar, Clackamas)



#### Contact

Greg LeRoy
Executive Director
Good Jobs First
goodjobs@goodjobsfirst.org
www.goodjobsfirst.org
202-232-1616 x 211

